Ceiling Mounted PIR Switch



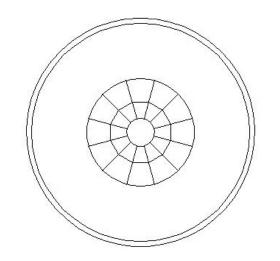
*IMASU®

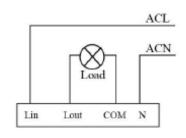
Features

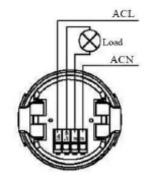
- Ceiling mounted PIR sensor for movement detection
- Controlled by micro-processor and adopts a proprietary signal processing technique to avoid false triggers
- Adjustable delay timer from 2 to 60mins
- Adjustable ambient light override
- Easy-to-install to ceiling
- ABS-V0 flame retardant material

Specification & Wiring Diagram

Input Voltage/Frequency	220-240V~50/60Hz
Input power of applied	2000W
appliances	200011
Load type	All types
Mounting hole diameter	60mm
Operation environment	20-90% RH, -20°C to 40°C
Working range	5 – 7m in diameter with
	mounting height of 2.4m
Unit dimension / weight	Dia. 77mm / 115g







ISH-307C

IMS International Ltd.

Unit 1, 39/F., Cable TV Tower, 9 Hoi Shing Road, Tsuen Wan, N.T., Hong Kong.

Tel: +(852) 2881 8011 Fax: +(852) 2894 8682 Web: www.imasu.com, Email: sales@imasu.com

 Specification is subject to change without prior notice due to continuous product improvement